MITOMYCIN - mitomycin injection, powder, lyophilized, for solution Eugia US LLC

Mitomycin for Injection, USP Rx only

WARNING

Mitomycin should be administered under the supervision of a qualified physician experienced in the use of cancer chemotherapeutic agents. Appropriate management of therapy and complications is possible only when adequate diagnostic and treatment facilities are readily available.

Bone marrow suppression, notably thrombocytopenia and leukopenia, which may contribute to overwhelming infections in an already compromised patient, is the most common and severe of the toxic effects of mitomycin (see **WARNINGS** and **ADVERSE REACTIONS** sections).

Hemolytic Uremic Syndrome (HUS) a serious complication of chemotherapy, consisting primarily of microangiopathic hemolytic anemia, thrombocytopenia, and irreversible renal failure has been reported in patients receiving systemic mitomycin. The syndrome may occur at any time during systemic therapy with mitomycin as a single agent or in combination with other cytotoxic drugs, however, most cases occur at doses ≥60 mg of mitomycin. Blood product transfusion may exacerbate the symptoms associated with this syndrome.

The incidence of the syndrome has not been defined.

DESCRIPTION

Mitomycin, USP (also known as mitomycin and/or mitomycin-C) is an antibiotic isolated from the broth of *Streptomyces caespitosus* which has been shown to have antitumor activity. The compound is heat stable, has a high melting point, and is freely soluble in organic solvents.

Mitomycin for injection, USP is a sterile dry mixture of mitomycin, USP and mannitol, which when reconstituted with sterile water for injection provides a solution for intravenous administration. Each vial contains either mitomycin USP, 5 mg and mannitol 10 mg, or mitomycin USP, 20 mg and mannitol 40 mg, or mitomycin USP, 40 mg and mannitol 80 mg. Each mL of reconstituted solution will contain 0.5 mg mitomycin, USP and have a pH between 6.0 and 8.0.

Mitomycin, USP is a blue-violet crystalline powder with the molecular formula of $C_{15}H_{18}N_4O_5$, and a molecular weight of 334.33. Its chemical name is Azirino[2',3':3,4] pyrrolo[1,2-a] indole-4,7-dione,6-amino-8-[[(aminocarbonyl)oxy]methyl]-1,1a,2,8,8a,8b-hexahydro-8a-methoxy-5-methyl-[1aS-(1a α ,8 β ,8a α ,8b α)] and it has the following

structural formula;

CLINICAL PHARMACOLOGY

Mitomycin selectively inhibits the synthesis of deoxyribonucleic acid (DNA). The guanine and cytosine content correlates with the degree of mitomycin-induced cross-linking. At high concentrations of the drug, cellular RNA and protein synthesis are also suppressed.

In humans, mitomycin is rapidly cleared from the serum after intravenous administration. Time required to reduce the serum concentration by 50% after a 30 mg bolus injection is 17 minutes. After injection of 30 mg, 20 mg, or 10 mg I.V., the maximal serum concentrations were 2.4 mcg/mL, 1.7 mcg/mL, and 0.52 mcg/mL, respectively. Clearance is effected primarily by metabolism in the liver, but metabolism occurs in other tissues as well. The rate of clearance is inversely proportional to the maximal serum concentration because, it is thought, of saturation of the degradative pathways.

Approximately 10% of a dose of mitomycin is excreted unchanged in the urine. Since metabolic pathways are saturated at relatively low doses, the percent of a dose excreted in urine increases with increasing dose. In children, excretion of intravenously administered mitomycin is similar.

Animal Toxicology

Mitomycin has been found to be carcinogenic in rats and mice. At doses approximating the recommended clinical dose in man, it produces a greater than 100 percent increase in tumor incidence in male Sprague-Dawley rats, and a greater than 50 percent increase in tumor incidence in female Swiss mice.

INDICATIONS AND USAGE

Mitomycin for injection, USP is not recommended as single-agent, primary therapy. It has been shown to be useful in the therapy of disseminated adenocarcinoma of the stomach or pancreas in proven combinations with other approved chemotherapeutic agents and as palliative treatment when other modalities have failed. Mitomycin is not recommended to replace appropriate surgery and/or radiotherapy.

CONTRAINDICATIONS

Mitomycin is contraindicated in patients who have demonstrated a hypersensitive or

idiosyncratic reaction to it in the past.

Mitomycin is contraindicated in patients with thrombocytopenia, coagulation disorder, or an increase in bleeding tendency due to other causes.

WARNINGS

Patients being treated with mitomycin must be observed carefully and frequently during and after therapy.

The use of mitomycin results in a high incidence of bone marrow suppression, particularly thrombocytopenia and leukopenia. Therefore, the following studies should be obtained repeatedly during therapy and for at least eight weeks following therapy: platelet count, white blood cell count, differential, and hemoglobin. The occurrence of a platelet count below 100,000/mm³ or a WBC below 4,000/mm³ or a progressive decline in either is an indication to withhold further therapy until blood counts have recovered above these levels.

Patients should be advised of the potential toxicity of this drug, particularly bone marrow suppression. Deaths have been reported due to septicemia as a result of leukopenia due to the drug.

Patients receiving mitomycin should be observed for evidence of renal toxicity. Mitomycin should not be given to patients with a serum creatinine greater than 1.7 mg percent.

Usage in Pregnancy

Safe use of mitomycin in pregnant women has not been established. Teratological changes have been noted in animal studies. The effect of mitomycin on fertility is unknown.

PRECAUTIONS

Acute shortness of breath and severe bronchospasm have been reported following the administration of vinca alkaloids in patients who had previously or simultaneously received mitomycin. The onset of this acute respiratory distress occurred within minutes to hours after the vinca alkaloid injection. The total number of doses for each drug has varied considerably. Bronchodilators, steroids and/or oxygen have produced symptomatic relief.

A few cases of adult respiratory distress syndrome have been reported in patients receiving mitomycin in combination with other chemotherapy and maintained at FIO_2 concentrations greater than 50% perioperatively. Therefore, caution should be exercised using only enough oxygen to provide adequate arterial saturation since oxygen itself is toxic to the lungs. Careful attention should be paid to fluid balance and overhydration should be avoided.

Bladder fibrosis/contraction has been reported with intravesical administration (not an approved route of administration), which in rare cases has required cystectomy.

Nursing Mothers

It is not known if mitomycin is excreted in human milk. Because many drugs are excreted in human milk and because of the potential for serious adverse reactions in nursing infants from mitomycin, it is recommended that nursing be discontinued when receiving mitomycin therapy.

Pediatric Use

Safety and effectiveness in pediatric patients have not been established.

Geriatric Use

Insufficient data from clinical studies of mitomycin are available for patients 65 years of age and older to determine whether they respond differently than younger patients. Postmarketing surveillance suggests that elderly patients may be more susceptible than younger patients to injection site reactions (see **ADVERSE REACTIONS: Integument and Mucous Membrane Toxicity**) and hypersensitivity reactions. In general, caution should be exercised when prescribing to elderly patients, reflecting the greater frequency of decreased hepatic, renal, or cardiac function, and of concomitant disease or other drug therapy.

ADVERSE REACTIONS

Bone Marrow Toxicity

This was the most common and most serious toxicity, occurring in 605 of 937 patients (64.4%). Thrombocytopenia and/or leukopenia may occur anytime within 8 weeks after onset of therapy with an average time of 4 weeks. Recovery after cessation of therapy was within 10 weeks. About 25% of the leukopenic or thrombocytopenic episodes did not recover. Mitomycin produces cumulative myelosuppression.

Integument and Mucous Membrane Toxicity

This has occurred in approximately 4% of patients treated with mitomycin. Cellulitis at the injection site has been reported and is occasionally severe. Stomatitis and alopecia also occur frequently. Rashes are rarely reported. The most important dermatological problem with this drug, however, is the necrosis and consequent sloughing of tissue which results if the drug is extravasated during injection.

Extravasation may occur with or without an accompanying stinging or burning sensation and even if there is adequate blood return when the injection needle is aspirated. There have been reports of delayed erythema and/or ulceration occurring either at or distant from the injection site, weeks to months after mitomycin, even when no obvious evidence of extravasation was observed during administration. Skin grafting has been required in some of the cases. Elderly patients may be more susceptible than younger patients to injection site reactions (see PRECAUTIONS: Geriatric Use).

Renal Toxicity

2% of 1,281 patients demonstrated a statistically significant rise in creatinine. There appeared to be no correlation between total dose administered or duration of therapy and the degree of renal impairment.

Pulmonary Toxicity

This has occurred infrequently but can be severe and may be life-threatening. Dyspnea with a nonproductive cough and radiographic evidence of pulmonary infiltrates may be indicative of mitomycin-induced pulmonary toxicity. If other etiologies are eliminated, mitomycin therapy should be discontinued. Steroids have been employed as treatment of this toxicity, but the therapeutic value has not been determined. A few cases of adult respiratory distress syndrome have been reported in patients receiving mitomycin in combination with other chemotherapy and maintained at FIO_2 concentrations greater than 50% perioperatively.

Hemolytic Uremic Syndrome (HUS)

This serious complication of chemotherapy, consisting primarily of microangiopathic hemolytic anemia (hematocrit \leq 25%), thrombocytopenia (\leq 100,000/mm³), and irreversible renal failure (serum creatinine \geq 1.6 mg/dL) has been reported in patients receiving systemic mitomycin. Microangiopathic hemolysis with fragmented red blood cells on peripheral blood smears has occurred in 98% of patients with the syndrome. Other less frequent complications of the syndrome may include pulmonary edema (65%), neurologic abnormalities (16%), and hypertension. Exacerbation of the symptoms associated with HUS has been reported in some patients receiving blood product transfusions. A high mortality rate (52%) has been associated with this syndrome.

The syndrome may occur at any time during systemic therapy with mitomycin as a single agent or in combination with other cytotoxic drugs. Less frequently, HUS has also been reported in patients receiving combinations of cytotoxic drugs not including mitomycin. Of 83 patients studied, 72 developed the syndrome at total doses exceeding 60 mg of mitomycin. Consequently, patients receiving ≥60 mg of mitomycin should be monitored closely for unexplained anemia with fragmented cells on peripheral blood smear, thrombocytopenia, and decreased renal function.

The incidence of the syndrome has not been defined.

Therapy for the syndrome is investigational.

Cardiac Toxicity

Congestive heart failure, often treated effectively with diuretics and cardiac glycosides, has rarely been reported. Almost all patients who experienced this side effect had received prior doxorubicin therapy.

Acute Side Effects Due to Mitomycin were fever, anorexia, nausea, and vomiting. They occurred in about 14% of 1,281 patients.

Other

Headache, blurring of vision, confusion, drowsiness, syncope, fatigue, edema, thrombophlebitis, hematemesis, diarrhea, and pain. These did not appear to be dose related and were not unequivocally drug related. They may have been due to the primary or metastatic disease processes. Malaise and asthenia have been reported as part of postmarketing surveillance. Bladder fibrosis/contraction has been reported with intravesical administration (see **PRECAUTIONS**).

To report SUSPECTED ADVERSE REACTIONS, contact Eugia US LLC at 1-866-850-2876 or FDA at 1-800-FDA-1088 or www.fda.gov/medwatch.

DOSAGE AND ADMINISTRATION

Parenteral drug products should be inspected visually for particulate matter and discoloration prior to administration whenever solution and container permit.

Mitomycin for injection should be given intravenously only, using care to avoid extravasation of the compound. If extravasation occurs, cellulitis, ulceration, and slough may result.

Each vial contains either mitomycin 5 mg and mannitol 10 mg, mitomycin, 20 mg and mannitol 40 mg or mitomycin 40 mg and mannitol 80 mg. To administer, add Sterile Water for Injection, 10 mL, 40 mL or 80 mL respectively. Shake to dissolve. If product does not dissolve immediately, allow to stand at room temperature until solution is obtained.

After full hematological recovery (see guide to dosage adjustment) from any previous chemotherapy, the following dosage schedule may be used at 6 to 8 week intervals:

20 mg/m² intravenously as a single dose via a functioning intravenous catheter.

Because of cumulative myelosuppression, patients should be fully reevaluated after each course of mitomycin, and the dose reduced if the patient has experienced any toxicities. Doses greater than 20 mg/m² have not been shown to be more effective, and are more toxic than lower doses.

The following schedule is suggested as a guide to dosage adjustment:

Nadir After Prior Dose			
Leukocytes /mm³ Platelets /mm³		Percentage of Prior Dose To Be Given	
>4000	>100,000	100%	
3000 to 3999	75,000 to 99,999	100%	
2000 to 2999	25,000 to 74,999	70%	

<2000	~25 000	50%
~2000	~23,000	30%

No repeat dosage should be given until leukocyte count has returned to 4000/mm³ and a platelet count to 100,000/mm³. When mitomycin for injection is used in combination with other myelosuppressive agents, the doses should be adjusted accordingly. If the disease continues to progress after two courses of mitomycin for injection, the drug should be stopped since chances of response are minimal.

STABILITY

- 1. **Unreconstituted** mitomycin stored at room temperature is stable for the lot life indicated on the package. Avoid excessive heat (over 40°C, 104°F).
- 2. **Reconstituted** with Sterile Water for Injection to a concentration of 0.5 mg per mL, mitomycin for injection is stable for 14 days refrigerated or 7 days at room temperature.
- 3. **Diluted** in various I.V. fluids at room temperature, to a concentration of 20 to 40 micrograms per mL:

I.V. Fluid	Stability
0.9% Sodium Chloride Injection	12 hours
Sodium Lactate Injection	24 hours

4. **The combination** of mitomycin for injection (5 mg to 15 mg) and heparin (1,000 units to 10,000 units) in 30 mL of 0.9% Sodium Chloride Injection is stable for 48 hours at room temperature.

Procedures for proper handling and disposal of anticancer drugs should be considered. Several guidelines on this subject have been published. $^{1 \text{ to } 8}$ There is no general agreement that all of the procedures recommended in the guidelines are necessary or appropriate.

HOW SUPPLIED

Mitomycin for injection, USP is a grey to bluish purple lyophilized cake or powder available in the following presentations:

5 mg per Vial

Single-Dose Vial

Packaged individually NDC 55150-450-01

20 mg per Vial

Single-Dose Vial

Packaged individually NDC 55150-451-01

40 mg per Vial

Single-Dose Vial

Storage: Store dry powder at 25°C, excursion permitted between 15°C and 30°C, protected from light. Avoid excessive heat, over 40°C (104° F). Protect reconstituted solution from light. Store solution under refrigeration 2° to 8 °C (36° to 46°F), discard after 14 days. If unrefrigerated, discard after 7 days.

Discard unused portion.

The vial stopper is not made with natural rubber latex.

References

- ONS Clinical Practice Committee. Cancer Chemotherapy Guidelines and Recommendations for Practice Pittsburgh, PA: Oncology Nursing Society; 1999:32-41.
- 2. Recommendations for the safe handling of parenteral antineoplastic drugs. Washington, DC: Division of Safety, National Institutes of Health; 1983. US Dept of Health and Human Services, Public Health Service publication NIH 83-2621.
- 3. AMA Council on Scientific Affairs. Guidelines for handling parenteral antineoplastics. JAMA. 1985;253:1590-1591.
- National Study Commission on Cytotoxic Exposure. Recommendations for handling cytotoxic agents. 1987. Available from Louis P. Jeffrey, Chairman, National Study Commission on Cytotoxic Exposure. Massachusetts College of Pharmacy and Allied Health Sciences, 179 Longwood Avenue, Boston, MA 02115.
- 5. Clinical Oncological Society of Australia. Guidelines and recommendations for safe handling of antineoplastic agents. Med J Australia. 1983;1:426-428.
- 6. Jones RB, Frank R, Mass T. Safe handling of chemotherapeutic agents: a report from the Mount Sinai Medical Center. CA-A Cancer J for Clin. 1983;33:258-263.
- 7. American Society of Hospital Pharmacists. ASHP technical assistance bulletin on handling cytotoxic and hazardous drugs. Am J Hosp Pharm. 1990;47:1033-1049.
- 8. Controlling Occupational Exposure to Hazardous Drugs. (OSHA Work-Practice Guidelines.). Am J Health SystPharm. 1996;53:1669-1685.

Distributed by:

Eugia US LLC

279 Princeton-Hightstown Rd.

E. Windsor, NJ 08520

Manufactured by:

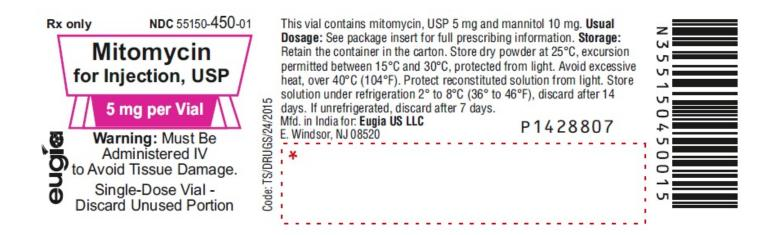
Eugia Pharma Specialities Limited Hyderabad - 500032

India

Revised: April 2023

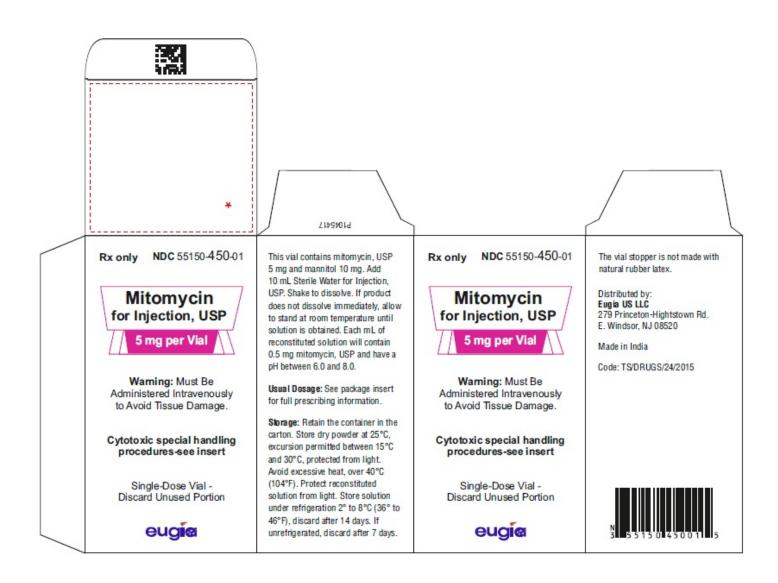
PACKAGE LABEL.PRINCIPAL DISPLAY PANEL- 5 mg per vial - Container Label

Rx only NDC 55150-450-01 Mitomycin for Injection, USP 5 mg per Vial Warning: Must Be Administered IV to Avoid Tissue Damage. Single-Dose Vial -Discard Unused Portion eugia



PACKAGE LABEL.PRINCIPAL DISPLAY PANEL- 5 mg per vial - Container-Carton

Rx only NDC 55150-450-01
Mitomycin
for Injection, USP
5 mg per Vial
Warning: Must Be
Administered Intravenously
to Avoid Tissue Damage.
Cytotoxic special handling
procedures-see insert
Single-Dose Vial Discard Unused Portion
eugia



PACKAGE LABEL.PRINCIPAL DISPLAY PANEL- 20 mg per vial - Container Label

Rx only NDC 55150-451-01
Mitomycin
for Injection, USP
20 mg per Vial
Warning: Must Be Administered
Intravenously to Avoid Tissue
Damage.
Single-Dose Vial Discard Unused Portion

eugia

Rx only	NDC 55150-	451-0
	tomycin jection, US	
20	mg per Vial	M
Warning: I Intraveno	Must Be Admin ously to Avoid T Damage.	istered issue
Sin Discar	gle-Dose Vial - d Unused Porti	on
•	eugiø	

This vial contains mitomycin, USP 20 mg and mannitol 40 mg. Add 40 mL Sterile Water for Injection, USP. Shake to dissolve. If product does not dissolve immediately, allow to stand at room temperature until solution is obtained. Each mL of reconstituted solution will contain 0.5 mg mitomycin, USP and have a pH between 6.0 and 8.0.

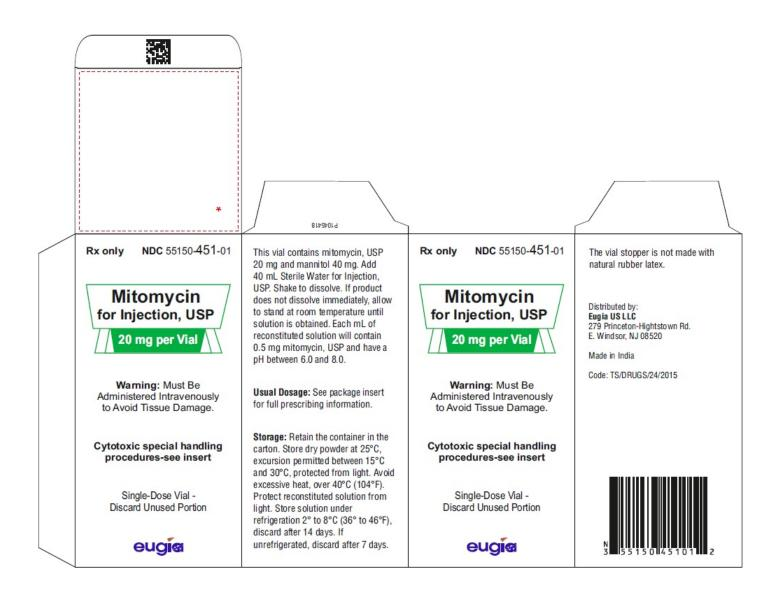
Usual Dosage: See package insert for full prescribing information. **Storage:** Retain the container in the carton.

Store dry powder at 25°C, excursion permitted between 15°C and 30°C, protected from light. Avoid excessive heat, over 40°C (104°F). Protect reconstituted solution from light. Store solution under refrigeration 2° to 8°C (36° to 46°F), discard after 14 days. If unrefrigerated, discard after 7 days.

Mfd. in India for: Eugia US LLC E. Windsor, NJ 08520		N 3 5
Code: TS/DRUGS/24/2015	person polici	5 1 5 0
P1428808	S. Dilec	4
*		5 1 0 1

PACKAGE LABEL.PRINCIPAL DISPLAY PANEL- 20 mg per vial - Container - Carton

Rx only NDC 55150-451-01
Mitomycin
for Injection, USP
20 mg per Vial
Warning: Must Be
Administered Intravenously
to Avoid Tissue Damage.
Cytotoxic special handling
procedures-see insert
Single-Dose Vial Discard Unused Portion
eugia



PACKAGE LABEL.PRINCIPAL DISPLAY PANEL- 40 mg per vial - Container Label

Rx only NDC 55150-452-01
Mitomycin
for Injection, USP
40 mg per Vial
Warning: Must Be Administered
Intravenously to Avoid Tissue
Damage.
Single-Dose Vial Discard Unused Portion
eugia

Mitomycin
for Injection, USP

40 mg per Vial

Warning: Must Be Administered
Intravenously to Avoid Tissue
Damage.
Single-Dose Vial

Discard Unused Portion

eugia

This vial contains mitomycin, USP 40 mg and mannitol 80 mg. Add 80 mL Sterile Water for Injection, USP. Shake to dissolve. If product does not dissolve immediately, allow to stand at room temperature until solution is obtained. Each mL of reconstituted solution will contain 0.5 mg mitomycin, USP and have a pH between 6.0 and 8.0.

Usual Dosage: See package insert for full prescribing information.

Storage: Retain the container in the carton.

Store dry powder at 25°C, excursion permitted between 15°C and 30°C, protected from light. Avoid excessive heat, over 40°C (104°F). Protect reconstituted solution from light. Store solution under refrigeration 2° to 8°C (36° to 46°F), discard after 14 days. If

Store solution under refrigeration 2° to 8°C (36° to 46°F), discard after 14 days. If
unrefrigerated, discard after 7 days.

Mfd. in India for:
Eugia US LLC
E. Windsor, NJ 08520
Code TS/DRUGS/24/2015

PACKAGE LABEL.PRINCIPAL DISPLAY PANEL- 40 mg per vial - Container - Carton

Rx only NDC 55150-452-01
Mitomycin
for Injection, USP
40 mg per Vial
Warning: Must Be
Administered Intravenously
to Avoid Tissue Damage.
Cytotoxic special handling
procedures-see insert
Single-Dose Vial Discard Unused Portion
eugia



CLICIOL I

Rx only NDC 55150-452-01

Mitomycin for Injection, USP

40 mg per Vial

Warning: Must Be Administered Intravenously to Avoid Tissue Damage.

Cytotoxic special handling procedures-see insert

Single-Dose Vial -Discard Unused Portion

euaia

This vial contains mitomycin, USP 40 mg and mannitol 80 mg. Add 80 mL Sterile Water for Injection, USP. Shake to dissolve. If product does not dissolve immediately, allow to stand at room temperature until solution is obtained. Each mL of reconstituted solution will contain 0.5 mg mitomycin, USP and have a pH between 6.0 and

Usual Dosage: See package insert for full prescribing information.

Storage: Retain the container in the carton. Store dry powder at 25°C, excursion permitted between 15°C and 30°C, protected from light. Avoid excessive heat, over 40°C (104°F). Protect reconstituted solution from light. Store solution under refrigeration 2° to 8°C (36° to 46°F), discard after 14 days.

If unrefrigerated, discard after 7 days.

The vial stopper is not made with natural rubber latex.

Rx only NDC 55150-452-01

Mitomycin for Injection, USP



Warning: Must Be Administered Intravenously to Avoid Tissue Damage.

Cytotoxic special handling procedures-see insert

Single-Dose Vial -Discard Unused Portion

euaia

Distributed by: Eugia US LLC 279 Princeton-Hightstown Rd. E. Windsor, NJ 08520

Made in India

Code: TS/DRUGS/24/2015



MITOMYCIN

mitomycin injection, powder, lyophilized, for solution

Product Information

Product Type HUMAN PRESCRIPTION DRUG Item Code (Source) NDC:55150-450

Route of Administration INTRAVENOUS

Active Ingredient/Active Moiety

Ingredient Name
Basis of Strength
MITOMYCIN (UNII: 50SG953SK6) (MITOMYCIN - UNII:50SG953SK6)
MITOMYCIN 50SG953SK6) 5 mg in 10 mL

Inactive Ingredients

Ingredient Name Strength

MANNITOL (UNII: 30WL53L36A)

F	Packaging			
#	t Item Code	Package Description	Marketing Start Date	Marketing End Date
1	NDC:55150- 450-01	1 in 1 CARTON	10/30/2023	
1	_	10 mL in 1 VIAL, SINGLE-DOSE; Type 0: Not a Combination Product		

Marketing Information			
Marketing Category	Application Number or Monograph Citation	Marketing Start Date	Marketing End Date
ANDA	ANDA216732	10/30/2023	

MITOMYCIN

mitomycin injection, powder, lyophilized, for solution

Product Information			
Product Type	HUMAN PRESCRIPTION DRUG	Item Code (Source)	NDC:55150-451
Route of Administration	INTRAVENOUS		

Active Ingredient/Active Moiety		
Ingredient Name	Basis of Strength	Strength
MITOMYCIN (UNII: 50SG953SK6) (MITOMYCIN - UNII:50SG953SK6)	MITOMYCIN	20 mg in 40 mL

Inactive Ingredients	
Ingredient Name	Strength
MANNITOL (UNII: 30WL53L36A)	

l	Packaging			
	# Item Code	Package Description	Marketing Start Date	Marketing End Date
	1 NDC:55150-451-01	1 in 1 CARTON	10/30/2023	
	1	40 mL in 1 VIAL, SINGLE-DOSE; Type 0: Not a Combination Product		

Marketing Information			
Marketing Category	Application Number or Monograph Citation	Marketing Start Date	Marketing End Date
ANDA	ANDA216732	10/30/2023	

MITOMYCIN

mitomycin injection, powder, lyophilized, for solution

Product	Inform	ation
FIUUULL		alivii

Product Type	HUMAN PRESCRIPTION DRUG	Item Code (Source)	NDC:55150-452

Route of Administration INTRAVENOUS

Active Ingredient/Active Moiety

ш			
Ш	Ingredient Name	Basis of Strength	Strength
П	MITOMYCIN (UNII: 50SG953SK6) (MITOMYCIN - UNII:50SG953SK6)	MITOMYCIN	40 mg in 80 mL

Inactive Ingredients

Ingredient Name	Strength
ingredient Name	Ju eng.

MANNITOL (UNII: 30WL53L36A)

Packaging

#	Item Code	Package Description	Marketing Start Date	Marketing End Date
1	NDC:55150- 452-01	1 in 1 CARTON	10/30/2023	
1		80 mL in 1 VIAL, SINGLE-DOSE; Type 0: Not a Combination Product		

Marketing Information

Marketing Category	Application Number or Monograph Citation	Marketing Start Date	Marketing End Date
ANDA	ANDA216732	10/30/2023	

Labeler - Eugia US LLC (968961354)

Establishment

			
Name	Address	ID/FEI	Business Operations
EUGIA Pharma Specialities Limited		872201704	ANALYSIS(55150-450, 55150-451, 55150-452), MANUFACTURE(55150-450, 55150-451, 55150-452), PACK(55150-450, 55150-451, 55150-452)

Revised: 10/2023 Eugia US LLC